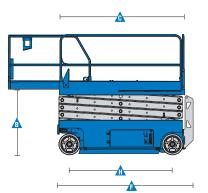
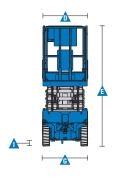
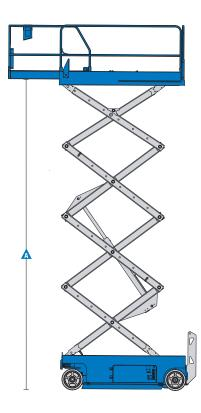


Self-Propelled Scissor Lifts

GS[™]-4047







Specifications

Working height maximum* 45 ft 1 ▲ Platform height maximum 39 ft 1 ▲ Platform height - stowed 4 ft 8 in 1 ▲ Platform height - stowed 4 ft 8 in 1 ▲ Platform length - outside 7 ft 5 in 2 - extended 10 ft 5 in 3 ▲ Platform width - outside 3 ft 10 in 1 ▲ Height - stowed: folding rails 8 ft 4 in 2 - rails lowered 6 ft 5 in 1 ▲ Length - stowed 8 ft 2 in 2 - extended 10 ft 5 in 3	Vetric 13.89 m 11.89 m 1.43 m 2.26 m 3.18 m 1.16 m
▲ Platform height maximum 39 ft 1 ▲ Platform height - stowed 4 ft 8 in 1 ▲ Platform height - outside 7 ft 5 in 2 - extended 10 ft 5 in 3 ▲ Platform width - outside 3 ft 10 in 1 ▲ Height - stowed: folding rails 8 ft 4 in 2 - rails lowered 6 ft 5 in 1 ▲ Length - stowed 8 ft 2 in 2 - extended 10 ft 5 in 3	11.89 m 1.43 m 2.26 m 3.18 m 1.16 m
▲ Platform height - stowed 4 ft 8 in 1 ▲ Platform length - outside 7 ft 5 in 2 - extended 10 ft 5 in 3 ▲ Platform width - outside 3 ft 10 in 1 ▲ Height - stowed: folding rails 8 ft 4 in 2 - rails lowered 6 ft 5 in 1 ▲ Length - stowed 8 ft 2 in 2 - extended 10 ft 5 in 3	1.43 m 2.26 m 3.18 m 1.16 m
▲ Platform length - outside 7 ft 5 in 2 - extended 10 ft 5 in 3 ▲ Platform width - outside 3 ft 10 in 1 ▲ Height - stowed: folding rails 8 ft 4 in 2 - rails lowered 6 ft 5 in 1 ▲ Length - stowed 8 ft 2 in 2 - extended 10 ft 5 in 3	2.26 m 3.18 m 1.16 m
- extended 10 ft 5 in 3 ▲ Platform width - outside 3 ft 10 in 1 ▲ Height - stowed: folding rails 8 ft 4 in 2 - rails lowered 6 ft 5 in 1 ▲ Length - stowed 8 ft 2 in 2 - extended 10 ft 5 in 3	3.18 m 1.16 m
▲ Platform width - outside 3 ft 10 in 1 ▲ Height - stowed: folding rails 8 ft 4 in 2 - rails lowered 6 ft 5 in 1 ▲ Length - stowed 8 ft 2 in 2 - extended 10 ft 5 in 3	I.16 m
▲ Height - stowed: folding rails 8 ft 4 in 2 - rails lowered 6 ft 5 in 1 ▲ Length - stowed 8 ft 2 in 2 - extended 10 ft 5 in 3	
- rails lowered 6 ft 5 in 1 ▲ Length - stowed 8 ft 2 in 2 - extended 10 ft 5 in 3	2 E 4
▲ Length - stowed 8 ft 2 in 2 - extended 10 ft 5 in 3	2.54 m
- extended 10 ft 5 in 3	1.95 m
	2.48 m
A Width 3 ft 11 in 1	3.18 m
	I.19 m
A Wheelbase 6 ft 1 in 1	1.85 m
▲ Ground clearance - center 3.75 in 0).1 m
- with pothole guards deployed 0.75 in 0).02 m
Slide-out platform extension deck 3 ft 0).91 m
Guardrail height 3 ft 7 in 1	1.09 m
Toeboard height 6 in 0	

Productivity

Max platform occupancy	2	
Lift capacity	550 lbs	249 kg
Lift capacity - extension deck	250 lbs	113 kg
Drive height	Full height	
Drive speed - stowed	2.0 mph	3.2 km/h
Drive speed - raised	0.5 mph	0.8 km/h
Gradeability - stowed**	25%	
Turning radius - inside	zero	
Turning radius - outside	7 ft 7 in	2.31 m
Raise/lower speed	71/41 sec	
Controls	proportional	
Drive	dual front wheel	
Multiple disc brakes	dual rear wheel	
Tires solid non-marking	15 x 5 in	38 x 13 cm

Power

Power source	24 V DC, 300 Ah (four 12 V, 150 Ah batteries in parallel series)	
Hydraulic system capacity	7.5 gal	28.4 L

Weight***

Base machine (ANSI/CSA)	7,185 lbs	3,260 kg	

Standards Compliance

ANSI A92.6, CSA B354.2, CE Compliance, AS 1418.10

* The metric equivalent of working height adds 2 m to platform height. U.S. adds 6 ft to platform height.
** Gradeability applies to driving on slopes. Gradeability may vary depending on the weight of options installed on machine. See operator's manual for details regarding slope ratings.
*** Weight will vary depending on options and/or country standards.



Self-Propelled Scissor Lifts

GS[™]-4047

Features

Standard Features

Measurements

GS-4047

- 45 ft (13.89 m) working height
- Up to 550 lbs (249 kg) lift capacity

Productivity

- Drive at full height
- · Folding rails with full height swing gate
- Smart Link[™] proportional lift and drive
- Platform control with battery charge indicator
- AC power to platform
- · Lanyard attachment points
- Manual platform lowering valve
- Emergency stop at both platform and ground controls
- · Rear wheel multiple disc brakes
- Front wheel hydraulic dynamic braking
- Manual hydraulic brake release
- Swing-out component trays
- Pothole guards
- Tilt level sensor with audible alarm
- Descent alarm
- Electronic horn
- Hour meter
- Motion alarm

Power

- 24 V DC, 300 Ah (four 12 V 150 Ah
- batteries in parallel series)
- Universal 20 amp smart charger

Platform

- 7 ft 5 in x 3 ft 9.3 in (2.26 x 1.15 m) steel platform
- 3 ft 9.3 in (0.91 m) extension deck

Drive

• Dual front wheel hydraulic drive

Tires

Solid non-marking

Genie United States

6464 185th Ave. NE Redmond, WA 98052 Telephone +1 (425) 881-1800 Toll Free in USA/Canada +1 (800)-536-1800 Fax +1 (425) 883-3475

Options & Accessories Productivity Options

- Air line to platform
- Dual flashing LED beacons
- Automotive-style horn

CAT RENTALS

Effective Date: May, 2018. Product specifications and prices are subject to change without notice or obligation. The photographs and/or drawings in this document are for illustrative purposes only. Refer to the appropriate Operator's Manual for instructions on the proper use of this equipment. Failure to follow the appropriate Operator's Manual when using our equipment or to otherwise act irresponsibly may result in serious injury or death. The only warranty applicable to our equipment is the standard written warranty applicable to the particular product and sale and we make no other warranty, express or implied. Products and services listed may be trademarks, service marks or trade names of Terex Corporation and/or their subsidiaries in the USA and many other countries. Terex, Genie and AWP are registered trademarks of Terex Corporation or its subsidiaries. © 2018 Terex Corporation.





